SANITARYWARE

PRICE LIST 2020

Prices Effective From 1st May, 2020









THE COMPANY

RAK Ceramics is one of the largest ceramics' brands in the world. Specialising in ceramic and gres porcelain wall and floor tiles and sanitaryware, we produce 110 million square metres of tiles and 5 million pieces of sanitaryware per year at our 16 state-of-the-art plants across the United Arab Emirates, India, Bangladesh and Iran. Headquartered in the United Arab Emirates, we serve clients in more than 150 countries through our network of operational hubs in Europe, Middle East and North Africa, Asia, North and South America and Australia. Across our global operations we employ approximately 15,000 staff from more than 40 nationalities. We are a publicly listed company on the Abu Dhabi Securities Exchange in the United Arab Emirates and on the Dhaka Stock Exchange in Bangladesh and as a group have an annual turnover of approximately US\$1 billion.

PRODUCTION & QUALITY

Raw Materials, Glaze, Latest Technology and Manufacture

RAK Ceramics is internationally recognized for the high quality of its sanitary ceramics. This quality comes from carefully selected premium rawmaterials that ensure a perfect finish of the products.

Better ingredients, better sanitaryware!



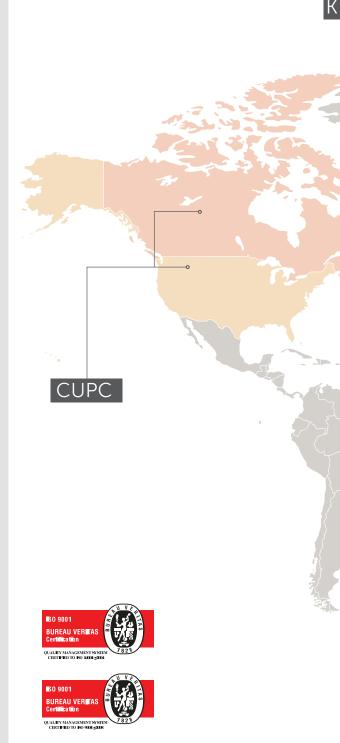


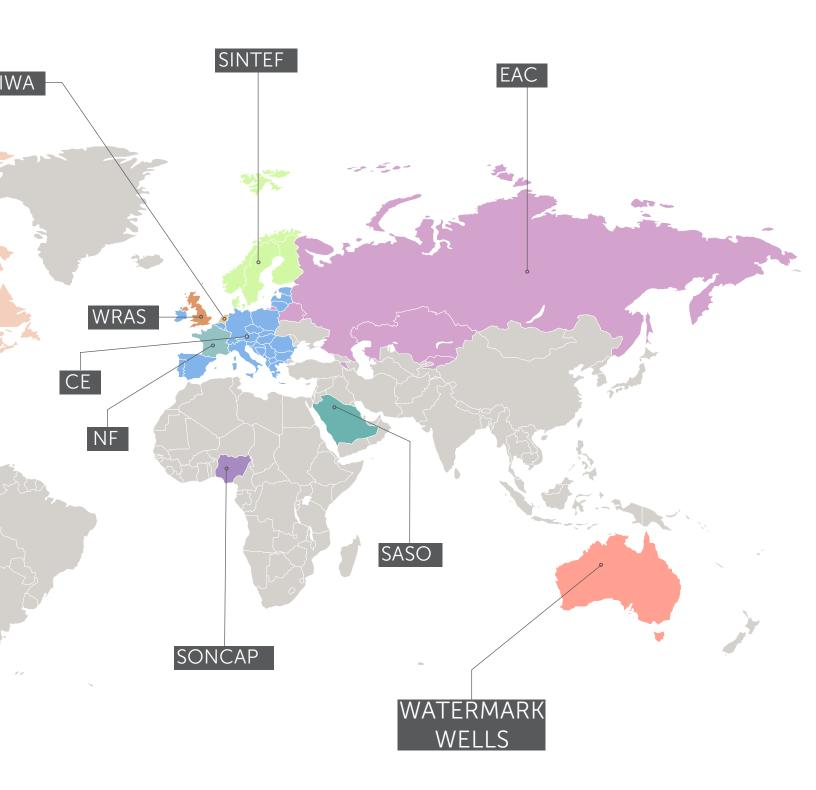
CERTIFICATIONS & TESTS

Global Approvals & Standards

RAK Ceramics Sanitaryware production is accredited with the world's most reputable certification entities; with national and international certifications for product and processes, RAK Ceramics not only complies to the requirements, but often exceeds the most stringent international standards. Our own water/air severe product testing is performed on the 100% of WC & Bidet production. Only complying products are labeled with our new QC sticker: a seal of quality and performance!








EVOLUTION

Comfort height, updated ergonomics

Over the last 100 years, the average height of people in industrialized nations has increased approximately by 10 cm. To be innovative in design also means meeting the changes in population and their new needs in terms of ergonomics and comfort.

RAK Ceramics design evolves together with human evolution.

NEW STANDARD HEIGHTS







HIDDEN FIXATION


Hidden Fixation System It's easy, it's safe.

Our wall hung products are benefitting of the collaboration with Fischer Group, one of the industry leaders. The use of the most innovative Fischer fixing systems, is allowing us design freedom on the ceramic, better aesthetics and more safety for the installer.

The Hidden Fixation System is comfortable and time saving, in fact one-man installation is made possible by the clip system that keeps the ceramic held up during the installation.







INDEX - 2020





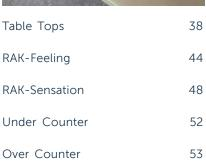


| One Piece Floor Mounted S TRAP | 18 |
|---|----|
| 3L Single Flushing | 22 |
| Couple Closet Floor Mounted S/P TRAP | 24 |

| Wall Hungs | 28 |
|---------------------|----|
| Extended Wall Hungs | 34 |
| Back to Wall | 35 |
| Cabinet Cisterns | 36 |









| Integrated WB | 5 |
|---------------|---|
| Regular WB | 5 |
| | |



| Full Pedestal | 58 |
|---------------|----|
| Half Pedestal | 60 |
| Semi Recessed | 62 |
| Cloakroom WB | 63 |







Kitchen & Lab Sinks

64



RAK - Special Needs

66

68



Vanity



E.W.C. P & S TRAP



Cistern & Health Faucets

74



Control Plates



RAK-EUROPA

77

RIMLESS

The Ultimate Rimless Technology for your bathroom

RAK Ceramics delivers the ultimate in technology for bathroom suites.

Based on similar design specifications to sanitaryware in hospitals and medical centres, RAK Ceramics Rimless water closets allows you to experience the same high standards of hygiene in your own home.

RAK Ceramics continues to set new standards of hygiene and water efficiency in the sanitaryware industry, with uniquely engineered water flushing systems that effectively remove waste, helping to keep bathrooms fresh and hygienic.

HYGIENIC AND EASY TO CLEAN

The water closets have no rims to harbour germs, making cleaning quick, easy and more hygienic.

WATER SAVING

Using just 4 litres for the full flush and 2.5 litres for the half flush, water usage is reduced by a third.

EFFICIENT DESIGN

Design and efficiency can be successfully combined. Water flows vertically and horizontally, before flushing the entire inner surface of the bowl, without splashing.

SILENT FLUSH

Rimless technology allows a faster and more silent flush.



EASY TO CLEAN,
WITH LOW WATER CONSUMPTION.





RAK CERAMICS | 2020 17





| In ₹ |
|------------------------|
| WHITE |
| 25,000 |
| <u>3,500</u> 28,500 |
| |



| MONET | In₹ |
|-----------------------|--------|
| | WHITE |
| S Trap 220 & 300 | 17,500 |
| Soft Close Seat Cover | |
| 690X395X780 | |



| LUMIS | In₹ |
|---|-----------------|
| S Trap 220 & 300 Soft Close Seat Cover | WHITE 14,500 |
| 690X400X780 | |



| STAR GLAXAY | In₹ |
|--|------------------------|
| S Trap 305 | WHITE 18,500 |
| Closet with Flush Urea Soft Close Seat Cover 690X380X670 | <u>3,500</u> 22,000 |



| HUGO | in < |
|--|-----------------|
| S Trap 300 Soft Close Seat Cover 690X360X760 | WHITE 16,500 |



| MAGNUS | In₹ |
|--|-----------------|
| S Trap 220 & 300 Soft Close Seat Cover 680X360X770 | WHITE 14,500 |



| FLORENCE | In₹ |
|---|------------------------|
| S Trap 240 - Rimless | WHITE 16,500 |
| Urea Soft Close Seat Cover 660X340X750 | <u>3,500</u> 20,000 |



| CRISTINA | ` |
|-----------------------|--------|
| | WHITE |
| S Trap 220 & 300 | 16,500 |
| Soft Close Seat Cover | |
| 690X370X750 | |



| RESORT | In ₹ |
|-----------------------|--------|
| | WHITE |
| S Trap 220 | 11,000 |
| Soft Close Seat Cover | 3,500 |
| 700X370X710 | 14,500 |



| VICTORIA | In ₹ |
|--------------------------------------|-----------------|
| S Trap 220 & 300 | WHITE 18,500 |
| Soft Close Seat Cover 700X425X780 | |



| BRENT | In₹ |
|--|-----------------|
| S Trap 220 & 300 Soft Close Seat Cover 710X400X780 | WHITE 14,500 |



| INEZ | In₹ |
|-----------------------|--------|
| | WHITE |
| S Trap 100, 220 & 300 | 14,500 |
| P Trap 180 | |
| Soft Close Seat Cover | |
| 710X380X760 | |

All dimensions in mm tolerance +5% for below 200mm and +3% for above 200mm | Colours shown here are as close to actual sanitaryware as printing process will allow



STAR GLAXAY

 $All \ dimensions \ in \ mm \ tolerance \ +5\% \ for \ below \ 200mm \ and \ +3\% \ for \ above \ 200mm \ | \ Colours \ shown \ here \ are \ as \ close \ to \ actual \ sanitaryware \ as \ printing \ process \ will \ allow \ process \ process$

RAK CERAMICS | 2020 19





MONET REGULAR In ₹

14,500

S Trap 220 Soft Close Seat Cover 680X380X755



 ONE
 In ₹

 WHITE
 S Trap 220

 Soft Close Seat Cover
 3,500

 640X330X730
 14,500



 SPORTY
 In ₹

 WHITE
 S Trap 300

 5 Trap 300
 13,000

 Soft Close Seat Cover
 1,500

 660X365X750
 14,500



ASTOR In ₹

WHITE

S Trap 220 12,500

Soft Close Seat Cover
665X355X730



S Trap 220 WHITE S Oft Close Seat Cover 665X360X735 WHITE



 KARLA
 In ₹

 S Trap 220/300 & P Trap 180
 \$11,000

 Soft Close Seat Cover 645X340X680
 1,500

 12,500
 12,500



 LIWA
 In ₹

 S Trap 220
 11,000

 Liwa Soft Close Seat Cover 685X345X680
 12,500



In ₹

ZAC



BIANCA In ₹

WHITE

S Trap 220 € 300 11,500

Soft Close Seat Cover
650X345X685



CLARIS In ₹

S Trap 100 6 300 P Trap 180
Soft Close Seat Cover
710X400X660

WHITE
11,500



CLARA In ₹

S Trap 220 WHITE
S Trop 220 11,500
Soft Close Seat Cover
700X375X680



GEM In ₹

S Trap 220
Recta PP Soft Close Seat Cover 660X360X750 11,500

This is the seat Cover of the

All dimensions in mm tolerance +5% for below 200mm and +3% for above 200mm | Colours shown here are as close to actual sanitaryware as printing process will allow



| S Trap 220 & 300 P Trap 180 Soft Close Seat Cover 675X350X745 | WHITE 10,000 1,500 11,500 |
|---|------------------------------------|



| FLORA | In ₹ |
|--|------------------------------------|
| S Trap 220 Recta Soft Close Seat Cover 670X360X740 | WHITE 10,000 1,500 11,500 |



| S Trap 220 & P Trap 180 Orchid Soft Close Seat Cover 690X350X755 | WHITE 9,000 1.500 10,500 |
|--|-----------------------------------|



FLORENCE

 $All \ dimensions \ in \ mm \ tolerance \ +5\% \ for \ below \ 200mm \ and \ +3\% \ for \ above \ 200mm \ | \ Colours \ shown \ here \ are \ as \ close \ to \ actual \ sanitaryware \ as \ printing \ process \ will \ allow \ process \ process$

RAK CERAMICS | 2020 21



3L SINGLE FLUSHING

Can we save water in our bathrooms?

One of the easiest ways to save water is to install a toilet with a 3 Liters single flush cistern.

RAK Ceramics has developed this innovative watersaving technology specifically for those countries with limited water resources, delivering a system that perfectly flushes with a reduced 3 Liters single flush.

By using a lower volume of water to flush the toilet you can dramatically reduce your annual water consumption.



LOW-FLUSH 50% reduction

- 3l flush: reduce water usage by 50%
- Siphonic flush: efficient, fast and silent.
- Single Eco flush: perfectly flushes the WC no dual flush needed.
- Rough in distance: 305mm



3L SINGLE FLUSHING





| COMPAQ - 72 CM | In ₹ |
|--------------------|--------|
| | WHITE |
| S Trap 305 | 10,298 |
| Cistern with Flush | 5,280 |
| Elongated PP SC | 2,222 |
| 715X365X790 | 17,800 |
| Siphonic | |

Colours available





SUMMIT



COUPLE CLOSET

FLOOR MOUNTED S/P TRAP



Models



| OPULENCE | In ₹ |
|--------------------|--------|
| | WHITE |
| S Trap 240 | 12,765 |
| Cistern with Flush | 12,870 |
| Urea Soft Close SC | 5,000 |
| 670X355X400 | 30,635 |



| MOON | In ₹ |
|----------------------|--------|
| | WHITE |
| P Trap - Dual Outlet | 15,311 |
| Cistern with Flush | 6,182 |
| Urea Soft Close SC | 4,500 |
| 665X350X410 | 25,993 |



| RESORT | In₹ |
|----------------------|--------|
| | WHITE |
| P Trap - Dual Outlet | 13,583 |
| Cistern with Flush | 6,182 |
| Urea Soft Close SC | 3,500 |
| 600X360X400 | 23,265 |



| ONE | In₹ |
|-----------------------------------|-----------------|
| S Trap 240 | WHITE |
| Cistern with Flush | 14,100 5.665 |
| Urea Soft Close SC 640X365X410 | 3,500 |
| 040X303X410 | 23,265 |



| METROPOLITAN | In ₹ |
|--------------------|--------|
| | WHITE |
| S Trap 240 | 11,680 |
| Cistern with Flush | 5,610 |
| Urea Soft Close SC | 3,500 |
| 650X337X400 | 20,790 |



| SUMMIT | In₹ |
|---|--|
| S Trap 240 Cistern with Flush Urea Soft Close SC 650X360X400 | WHITE 9,279 5,483 3,608 18,370 |



| MORNING | In₹ |
|---|--|
| S Trap 240 Cistern with Flush Urea Soft Close SC 660X365X420 | WHITE 8,369 4,631 2,500 15,500 |



| VENICE | In₹ | |
|-------------------------|--------|--------|
| | WHITE | IVORY |
| P Trap / S Trap 240 | 7,595 | 9,494 |
| Cistern with Flush | 5,405 | 6,756 |
| Venice PP Soft Close SC | 1,500 | 1,725 |
| 725X360X395 | 14,500 | 17,975 |

All dimensions in mm tolerance +5% for below 200mm and +3% for above 200mm | Colours shown here are as close to actual sanitaryware as printing process will allow







Notes

 $All \ dimensions \ in \ mm \ tolerance \ +5\% \ for \ below \ 200mm \ and \ +3\% \ for \ above \ 200mm \ | \ Colours \ shown \ here \ are \ as \ close \ to \ actual \ sanitaryware \ as \ printing \ process \ will \ allow \ process \ process$

COUPLE CLOSET

FLOOR MOUNTED S/P TRAP



Models



| ORIGIN | In ₹ |
|---|--|
| S Trap 240 Cistern with Flush PP Soft Close SC 650X360X400 | WHITE 7,452 4,048 2,500 14,000 |



| СОМРАСТ | | In ₹ |
|---|-----------------------|-------------------------|
| | WHITE | IVORY |
| S Trap 240 Cistern with Flush Universal PP Seat Cover | 5,620 4.230 950 | 7,025 5,288 1,093 |
| | 10,800 | 13,406 |
| Universal PP Soft Close SC 650X365X405 | 1,500 | 1,725 |



| СОМРАСТ | | In ₹ |
|---|-----------------------|-------------------------|
| | WHITE | IVORY |
| P Trap 180 Cistern with Flush Universal PP Seat Cover | 5,620 4.230 950 | 7,025 5,288 1,093 |
| | 10,800 | 13,406 |
| Universal PP Soft Close SC 615X365X405 | 1,500 | 1,725 |



| KARLA | | In ₹ |
|---------------------------------------|-------|--------|
| | WHITE | IVORY |
| P Trap 180 | 4,343 | 5,429 |
| Cistern with Flush | 3,207 | 4,009 |
| Karla PP Seat Cover | 950 | 1,093 |
| | 8,500 | 10,531 |
| Karla PP Soft Close SC 665X355X390 | 1,500 | 1,725 |



| KARLA | | In ₹ |
|--|-----------------------|-------------------------|
| | WHITE | IVORY |
| S Trap 100/140/220 Cistern with Flush Karla PP Seat Cover | 4,343 3,207 950 | 5,429 4,009 1,093 |
| | 8,500 | 10,531 |
| Karla PP Soft Close SC 100 - 683X360X390 140 - 660X370X420 | 1,500 | 1,725 |





| | WHITE | IVORY |
|----------------------------|-------|--------|
| S Trap 240/300 | 4,243 | 5,304 |
| Cistern with Flush | 4,107 | 5,134 |
| Universal PP Seat Cover | 950 | 1,093 |
| _ | 9,300 | 11,531 |
| Universal PP Soft Close SC | 1,500 | 1,725 |
| 240 = 685X365X400 (4.5 L) | | I |
| 300 = 725X365X395 | | |

| ORCHID | | In₹ |
|--|-------|-------|
| | WHITE | IVORY |
| S Trap 100 | 3,343 | 4,179 |
| Cistern with Flush | 3,207 | 4,009 |
| Standard PP Seat Cover | 950 | 1,093 |
| | 7,500 | 9,281 |
| Standard PP Soft Close SC 660X365X390 | 1,500 | 1,725 |



| FLORA | | ln₹ |
|---|-------|--------|
| | WHITE | IVORY |
| S Trap 140/240 | 3,979 | 4,974 |
| Cistern with Flush | 3,471 | 4,339 |
| Standard PP Seat Cover | 950 | 1,093 |
| | 8,400 | 10,406 |
| Standard PP Soft Close SC 140 - 685X360X380 240 - 685X360X380 | 1,500 | 1,725 |



| ORCHID | | In₹ |
|--|--------------------------------|----------------------------------|
| S TRAP 220 Cistern With Flush Standard PP Seat Cover | WHITE 3,943 3,207 950 | IVORY 4,929 4,009 1,093 |
| | 8,100 | 10,031 |
| Standard PP Soft Close SC 650X360X370 | 1,500 | 1,725 |

All dimensions in mm tolerance +5% for below 200mm and +3% for above 200mm | Colours shown here are as close to actual sanitaryware as printing process will allow





Wall Hung W. C. P Trap with Soft Close Seat Cover 500X355X415



Models



| OPULENCE | In₹ |
|---|------------------------------------|
| Water Closet Urea Soft Close SC 530X375X350 | WHITE 19,000 5,000 24,000 |





| COMPACT 48 cm | In₹ |
|-----------------------------------|--------|
| | WHITE |
| Water Closet | 18,000 |
| Urea Soft Close SC 485X380X430 | 4,000 |
| | 22,000 |



| ONE | In ₹ |
|-----------------------------------|--------|
| | WHITE |
| Water Closet | 13,500 |
| Urea Soft Close SC 520X365X330 | 3,500 |
| 52083658330 | 17,000 |



| MOON | In₹ |
|---|------------------------------------|
| Water Closet Urea Soft Close SC 560X350X360 | WHITE 18,000 4,500 22,500 |



| RESORT | In ₹ |
|---|------------------------------------|
| Water Closet Urea Soft Close SC 520X360X340 | WHITE 16,500 3,500 20,000 |



| METROPOLITAN | In₹ |
|---|------------------------------------|
| Water Closet Urea Soft Close SC 525X335X340 | WHITE 14,500 3,500 18,000 |



| MOON | In₹ |
|---|------------------------------------|
| Water Closet Urea Soft Close SC 560X350X360 | WHITE 16,500 4,500 21,000 |



| RESORT | in₹ |
|---|------------------------------------|
| Water Closet Urea Soft Close SC 520X360X340 | WHITE 15,000 3,500 18,500 |
| | |



| METROFOLITAN | ` |
|---|------------------------------------|
| Water Closet Urea Soft Close SC 525X337X340 | WHITE 13,500 3,500 17,000 |
| | |



| COMPACT 52 CM | |
|------------------------|-------|
| ١ | WHITE |
| | 8,000 |
| | 4,000 |
| 520X380X430 <u>2</u> 2 | 2,000 |



| ONE | In₹ |
|--------------------|--------|
| | WHITE |
| Water Closet | 15,000 |
| Urea Soft Close SC | 3,500 |
| 520X365X330 | 18,500 |



| NOAH | In ₹ |
|--|--------|
| | WHITE |
| Water Closet Soft Close SC 515X360X415 | 17,500 |

 $All \ dimensions \ in \ mm \ tolerance \ +5\% \ for \ below \ 200mm \ and \ +3\% \ for \ above \ 200mm \ | \ Colours \ shown \ here \ are \ as \ close \ to \ actual \ sanitaryware \ as \ printing \ process \ will \ allow \ process \ process \ process \ will \ allow \ process \ process$



Models



| RESERVA | In₹ |
|---|------------------------------------|
| Water Closet Urea Soft Close SC 565X390X345 | WHITE 14,000 3,500 17,500 |
| | |



| VIGGO | In ₹ |
|---------------|--------|
| | WHITE |
| Water Closet | 17,500 |
| Soft Close SC | |
| 500X355X415 | |



| TONIQUE | In₹ |
|---|------------------------------------|
| Water Closet Urea Soft Close SC 550X360X330 | WHITE 12,500 3,500 16,000 |



| TORY | In ₹ |
|--|--------|
| | WHITE |
| Water Closet Soft Close SC 550X360X375 | 16,000 |



| SERIES 600 | in∢ |
|---|------------------------------------|
| Water Closet Urea Soft Close SC 520X350X430 | WHITE 12,000 3,000 15,000 |
| | |



| COMPACT | In₹ |
|-------------------|--------|
| | WHITE |
| Water Closet | 11,000 |
| ABS Soft Close SC | 3,000 |
| 525X365X340 | 14,000 |



| COMPACT | In₹ |
|-------------------|--------|
| | WHITE |
| Water Closet | 10,000 |
| ABS Soft Close SC | 3,000 |
| 525X365X340 | 13,000 |



| ELORA | In₹ |
|---------------|--------|
| | WHITE |
| Water Closet | |
| Soft Close SC | 14,000 |
| 570X370X370 | |



| ZAHA | In ₹ |
|--|--------|
| | WHITE |
| Water Closet Soft Close SC 580X390X385 | 14,000 |
| 580X390X385 | |



| RECTA WITH JET | | In ₹ |
|-----------------------------------|--------|--------|
| | WHITE | |
| Water Closet Inbuilt Jet Spray | 11,000 | 13,750 |
| Recta PP Soft Close SC | 1,500 | 1,725 |
| 530X340X360 | 12,500 | 15,475 |



| RECTA | | In ₹ |
|--|-----------------|-----------------|
| | WHITE | IVORY |
| Water Closet Recta PP Soft Close SC | 10,000 1,500 | 12,500 1,725 |
| 530X340X360 | 11,500 | 14,225 |



| ORIGIN | In₹ |
|---|--------------------------|
| | WHITE |
| Water Closet PP Soft Close SC 500X360X350 | 9,500 2,500 12,000 |



Models



| MORNING | In ₹ |
|------------------------------------|-----------------|
| | WHITE |
| Water Closet Urea Soft Close SC | 8,500 |
| 520X365X320 | 2,500 11,000 |



| BRILL | | In ₹ |
|-------------------------------------|----------------|-----------------|
| | WHITE | IVORY |
| Water Closet Brill Soft Close SC | 9,000 1,500 | 11,250 1,725 |
| 550X380X450 | 10,500 | 12,975 |



| ZAC | | In ₹ |
|--|----------------|-----------------|
| | WHITE | IVORY |
| Water Closet Zac Soft Close SC 520X370X460 | 9,000 1,500 | 11,250 1,725 |
| | 10,500 | 12,975 |



| ZAC DELUXE | In ₹ |
|------------------------------|--------|
| | WHITE |
| Water Closet | 10,500 |
| Soft Close SC 525X360X350 | |



| GEM WITH JET | | In ₹ |
|------------------------|-------|-----------------|
| | WHITE | IVORY |
| Water Closet Inbuilt | 8,000 | IVORY 10,000 |
| Jet Spray | | |
| Recta PP Soft Close SC | 1,500 | 1,725 |
| 540X345X360 | 9,500 | 11,725 |



| GEM | | In ₹ |
|---|----------------|----------------|
| Water Closet Recta PP Soft Close SC 540X345X360 | 7,000 1,500 | 8,750 1,725 |
| | 8,500 | 10,475 |



| LIWA | | In ₹ |
|-----------------------|-------|-----------------|
| | WHITE | IVORY |
| Water Closet | 8,000 | 10,000 1,725 |
| Liwa PP Soft Close SC | 1,500 | 1,725 |
| Cover 500X370X365 | 9,500 | 11,725 |



| LIWA | In ₹ |
|----------------------------------|----------------|
| | WHITE |
| Water Closet PP Soft Close SC | 7,000 1,500 |
| 500X370X365 | 8,500 |



| SPORTY | | In ₹ |
|---------------------------------------|----------------|-----------------|
| | WHITE | IVORY |
| Water Closet Liwa PP Soft Close SC | 8,000 1,500 | 10,000 1,725 |
| Cover 525X360X370 | 9,500 | 11,725 |



| VENICE | | In ₹ |
|--|----------------|--------|
| | WHITE 8,000 | IVORY |
| Water Closet | 8,000 | 10,000 |
| Venice PP Soft Close SC 570X350X350 | 1,500 | 1,725 |
| | 9,500 | 11,725 |



| ASTOR | In ₹ |
|--|-------|
| | WHITE |
| Water Closet Soft Close SC 495X353X255 | 8,000 |



| SMART | | In ₹ |
|----------------------------|-------|-------|
| | WHITE | IVORY |
| Water Closet | 6,500 | 8,125 |
| Universal PP Soft Close SC | 1,500 | 1,725 |
| 500X360X360 | 8,000 | 9,850 |
| PP Seat Cover | 950 | 1,093 |

RAK CERAMICS | 2020 31



Models



| PLUTO | | In ₹ |
|------------------------|-------|-------|
| | WHITE | IVORY |
| Water Closet | 5,300 | 6,625 |
| Standard PP Seat Cover | 950 | 1,093 |
| 500X360X350 | 6,250 | 7,718 |
| PP Soft Close SC | 1,500 | 1,725 |



| GLORIA | | In ₹ |
|--|--------------|----------------|
| | WHITE | IVORY |
| Water Closet Universal PP Seat Cover 555X355X350 | 4,850 950 | 6,063 1,093 |
| | 5,800 | 7,156 |
| PP Soft Close SC | 1,500 | 1,725 |



| KARLA | | In ₹ |
|-------------------------------------|--------------|----------------|
| | WHITE | IVORY |
| Water Closet Karla PP Seat Cover | 4,550 950 | 5,688 1,093 |
| 550X370X370 | 5,500 | 6,781 |
| PP Soft Close SC | 1,500 | 1,725 |



| ORCHID | | In ₹ |
|-------------------------------------|--------------|----------------|
| | WHITE | IVORY |
| Water Closet Karla PP Seat Cover | 4,550 950 | 5,688 1,093 |
| 550X360X365 | 5,500 | 6,781 |
| PP Soft Close SC | 1,500 | 1,725 |



| FLORA | | In ₹ |
|---|--------------|----------------|
| | WHITE | IVORY |
| Water Closet Standard PP Seat Cover 470X370X350 | 4,050 950 | 5,063 1,093 |
| | 5,000 | 6,156 |
| PP Soft Close SC | 1,500 | 1,725 |



Models



OPULENCE





EXTENDED WALL HUNGS



Models



| GEM | | In ₹ |
|--|-------------------------|-------------------------|
| | WHITE | IVORY |
| Water Closet Cistern with Flush Recta PP Soft close SC | 7,200 4,600 1,500 | 9,000 5,750 1,725 |
| 655X365X365 | 13,300 | 16,475 |



| СОМРАСТ | | In ₹ |
|-------------------------|--------|--------|
| | WHITE | IVORY |
| Water Closet | 6,169 | 7,711 |
| Cistern with flush | 4,641 | 5,801 |
| Universal PP Seat Cover | 950 | 1,093 |
| 655X360X365 | 11,760 | 14,605 |
| PP Soft Close SC | 1,500 | 1,725 |



| | In₹ |
|-------|-----------------------|
| WHITE | IVORY |
| 5,503 | 6,879 |
| 3,207 | 4,009 |
| 950 | 1,093 |
| 9,660 | 11,981 |
| 1,500 | 1,725 |
| | 3,207 950 9,660 |

Notes

All dimensions in mm tolerance +5% for below 200mm and +3% for above 200mm Colours shown here are as close to actual sanitaryware as printing process will allow

BACK TO WALL



Models



| MOON | In₹ |
|------|-----|
| | |

WHITE
Water Closet P/S Trap 14,200
Urea Soft Close SC 4,500
560X350X410 18,700



| RESORT | In₹ |
|---|--------------------------|
| Water Closet P/S Trap Urea Soft Close SC | WHITE 14,100 3,500 |
| 550X360X400 | 17,600 |



| RESERVA | In ₹ |
|---------------------|--------|
| | WHITE |
| Water Closet P Trap | 14,100 |
| Urea Soft Close SC | 3,500 |
| 555X390X405 | 17,600 |



| METROPOLITAN | × |
|-----------------------|--------|
| | WHITE |
| Water Closet P/S Trap | 13,001 |
| Urea Soft Close SC | 3,500 |
| 525X340X400 | 16,501 |



METROPOLITAN



| KARLA | | In ₹ |
|--|-------|-------|
| | WHITE | IVORY |
| Water Closet | 4,200 | 5,250 |
| Karla PP Seat Cover | 950 | 1093 |
| | 5,150 | 6,343 |
| Karla PP Soft Close SC | 1,500 | 1,725 |
| P Trap - 510X360X395 S Trap - 550X360X400 | | |



 $All \ dimensions \ in \ mm \ tolerance \ +5\% \ for \ below \ 200mm \ and \ +3\% \ for \ above \ 200mm \ | \ Colours \ shown \ here \ are \ as \ close \ to \ actual \ sanitary ware \ as \ printing \ process \ will \ allow \ and \ process \ will \ allow \ actual \ sanitary ware \ as \ printing \ process \ will \ allow \ actual \ sanitary \ ware \ as \ printing \ process \ will \ allow \ actual \ sanitary \ ware \ as \ printing \ process \ will \ allow \ actual \ sanitary \ ware \ as \ printing \ process \ will \ allow \ actual \ sanitary \ ware \ as \ printing \ process \ will \ allow \ actual \ sanitary \ ware \ as \ printing \ process \ will \ allow \ actual \ sanitary \ ware \ as \ printing \ process \ will \ allow \ actual \ sanitary \ ware \ as \ printing \ process \ will \ allow \ actual \ sanitary \ ware \ as \ printing \ process \ will \ allow \ actual \ ac$



CABINET CISTERNS



RAK-Ecofix cabinet cisterns are the sanitary modules for WCs with integrated cistern and refined additional functions. The perfect and stylish alternative to the front wall ceramic cistern. Suitable for Floor Standing or Wall Hung cabinet cisterns sanitaryware, RAK-Ecofix provides invisible technology but visible beauty.

Models

FOR WALL HUNG WC



Flush Technology: Dual Flush 100X48X11 CM

BLACK WHITE 40,000

FOR BACK TO WALL WC



Flush Technology: Dual Flush 100X48X11 CM

BLACK WHITE 40,000

CONSOLE WASH BASIN



Models



| OPULENCE 100 CM | In ₹ |
|---------------------------|-----------------|
| (HIS) 100 CM | WHITE 24,000 |
| Leg 2 PCS 1000X490X850 | 12,000 |



| OPULENCE 80 CM | In₹ |
|--------------------------|-----------------|
| (HIS) 80 CM | WHITE 19,000 |
| Leg 2 PCS 800X490X850 | 12,000 |



| DELUXE 108 CM | In ₹ |
|---------------|-----------------|
| 108 CM | WHITE 19,000 |
| Leg 2 PCS | 8,000 |



| ALEXANDRA 84 CM | In ₹ |
|-----------------|-----------------|
| 84 CM | WHITE |
| Leg 2 PCS | 15,000 8.000 |
| 94575757970 | 0,000 |





| CLICK CLACK | In ₹ |
|---------------------|-------|
| Ceramic Click Clack | 3,500 |
| Pop-Up Waste 1 1/4" | |

Colours available

All dimensions in mm tolerance +5% for below 200mm and +3% for above 200mm | Colours shown here are as close to actual sanitaryware as printing process will allow

RAK CERAMICS | 2020





MORNING Table Top W. B. 540X380X150

WASH BASINS

Models



| OPULENCE 1000 | In₹ |
|-----------------|--------|
| | WHITE |
| Table Top W. B. | 24,000 |
| 1000X490X120 | |



| OPULENCE 800 | In₹ |
|--------------------------------|--------|
| | WHITE |
| Table Top W. B. 800X490X120 | 19,000 |



| SCOOP | In ₹ |
|-----------------|--------|
| | WHITE |
| Table Top W. B. | 13,000 |



| STELLA | In₹ |
|----------------|-------|
| | WHITE |
| Table Top W.B. | 9,400 |
| 510X395X150 | |



| SNOWBELL | ln₹ |
|-------------------------------|-------|
| | WHITE |
| Table Top W.B. 770X465X170 | 9,000 |



| отто | In₹ |
|----------------|-------|
| | WHITE |
| Table Top W.B. | 8,800 |
| 72033803130 | |



| ECHO | ln₹ |
|-------------------------------|-------|
| | WHITE |
| Table Top W.B. 480X395X145 | 8,500 |



| MOON - RECTANGULAR | In₹ |
|--------------------|-------|
| | WHITE |
| Table Top W. B. | 8,500 |
| 500X360X145 | |



| MOON - OVAL | In₹ |
|-----------------|-------|
| | WHITE |
| Table Top W. B. | 8,500 |
| 550X350X145 | |



| AGATA | In ₹ |
|-----------------|-------|
| | WHITE |
| Table Top W. B. | 8,000 |
| 550X400X165 | |



| CORIC | III X |
|-----------------|-------|
| | WHITE |
| Table Top W. B. | 8,000 |
| 580X460X155 | |



| LAGOON | In₹ |
|-----------------|-------|
| | WHITE |
| Table Top W. B. | 8,000 |
| 560Y450Y150 | |

All dimensions in mm tolerance +5% for below 200mm and +3% for above 200mm | Colours shown here are as close to actual sanitaryware as printing process will allow

RAK CERAMICS | 2020



Models



| TULIP | In₹ |
|-----------------|-------|
| | WHITE |
| Table Top W. B. | 8,000 |
| 500V4Z0V125 | |



| POND | In₹ |
|-----------------|-------|
| | WHITE |
| Table Top W. B. | 8,000 |
| 720V440V170 | |



| EVA | In₹ |
|-----------------|-------|
| | WHITE |
| Table Top W. B. | 8,000 |
| 165V165V155 | |



| RADO | In₹ |
|-----------------|-------|
| | WHITE |
| Table Top W. B. | 8,000 |
| 510X360X150 | |



| SENSATION | In ₹ |
|--------------------------|-------|
| 60 CM STSENCT6000AWHA | 8,000 |
| 600X380X150 | |



| ELDA | In₹ |
|-----------------|-------|
| | WHITE |
| Table Top W. B. | 7,900 |
| 450X420X100 | |



| MOON - ROUND | In₹ |
|-----------------|-------|
| | WHITE |
| Table Top W. B. | 7,500 |
| 420X420X130 | |



| INFINIT | ГҮ | In ₹ |
|--------------------|-----------|-------|
| | | WHITE |
| Table ⁻ | Top W. B. | 7,500 |
| 580X3 | 65X150 | |



| FLONA | In < |
|-----------------|-------|
| | WHITE |
| Table Top W. B. | 7,300 |
| 600X445X165 | |



| LIYA | In₹ |
|--------------------------------|-------|
| | WHITE |
| Table Top W. B. 420X420X140 | 7,300 |



| PRIMO | In ₹ |
|-----------------|-------|
| | WHITE |
| Table Top W. B. | 7,200 |
| 405X405X135 | |



| ALLURA | In ₹ |
|-----------------|-------|
| | WHITE |
| Table Top W. B. | 6,900 |
| 465X465X165 | |

All dimensions in mm tolerance +5% for below 200mm and +3% for above 200mm | Colours shown here are as close to actual sanitaryware as printing process will allow

WASH BASINS

Models



| AUREX | In₹ |
|-----------------|-------|
| | WHITE |
| Table Top W. B. | 6,500 |



| KIDO | | In ₹ |
|-----------------|-------|-------|
| | WHITE | IVORY |
| Table Top W. B. | 6,100 | 7,625 |
| 400X400X185 | | |



| AMARIS | In₹ |
|-----------------|-------|
| | WHITE |
| Table Top W. B. | 6,000 |
| 510X510X175 | |



| OPTRA | In₹ |
|-----------------|-------|
| | WHITE |
| Table Top W. B. | 6,000 |
| 525X335X140 | |



| MORNING | ln₹ |
|-----------------|-------|
| | WHITE |
| Table Top W. B. | 6,000 |
| 540X380X150 | |



| RECTA | | In ₹ |
|-----------------|-------|-------|
| | WHITE | IVORY |
| Table Top W. B. | 5,500 | 6,875 |
| 595X370X125 | | |



| CRYSTAL | In₹ |
|-----------------|-------|
| | WHITE |
| Table Top W. B. | 5,300 |
| 505X405X140 | |



| BRUNA | In ₹ |
|-----------------|-------|
| | WHITE |
| Table Top W. B. | 5,000 |
| 600X370X170 | |



| LEA | | In ₹ |
|--------------------------------|-------|-------|
| | WHITE | IVORY |
| Table Top W. B. 470X370X160 | 5,000 | 6,250 |



| ALBA | In₹ |
|--------------------------------|-------|
| | WHITE |
| Table Top W. B. 460X460X160 | 4,900 |



| ARNO | In ₹ |
|-----------------|-------|
| | WHITE |
| Table Top W. B. | 4,900 |
| 420X420X110 | |



| MINI | In ₹ |
|--------------------------------|-------|
| | WHITE |
| Table Top W. B. 330X290X110 | 4,900 |

All dimensions in mm tolerance +5% for below 200mm and +3% for above 200mm | Colours shown here are as close to actual sanitaryware as printing process will allow



Models



| BLISS WITH TAP HOLE | | In ₹ | |
|---|----------------|-------|--|
| Table Top W. B. 475X370X125 With Tap Hole | WHITE 4,900 | 6,125 | |



| BLISS | | in < | |
|--------------------------------|-------|-------|--|
| | WHITE | | |
| Table Top W. B. 480X370X130 | 4,600 | 5,750 | |



WHITE Bowl W. B. 4,000 410X300X125



| KARLA | | In₹ | |
|--------------------------------|-------|-------|--|
| | WHITE | IVORY | |
| Table Top W. B. 550X420X145 | 4,750 | 5,938 | |



| RHINE | | In ₹ |
|--------------------------------|----------------|-------|
| Table Top W. B. 580X380X215 | WHITE 4,750 | 5,938 |



| SONIC | | ln₹ |
|-----------------|-------|-------|
| Table Top W. B. | WHITE | IVORY |
| 400X400X190 | 3,800 | 4,750 |



| OPAL | | ın < |
|-----------------|-------|-------|
| Table Top W. B. | WHITE | IVORY |
| 490X400X135 | 3,800 | 4,750 |



| SUN | In ₹ | |
|---------------------------|--------------------------------|--|
| Bowl W. B. 410X410X190 | WHITE IVORY 3,800 4,750 | |
| | 3,800 4,750 | |



| SHINE | In₹ |
|---------------------------|---------------|
| | WHITE IVORY |
| Bowl W. B. 400X400X160 | 3,800 4,750 |



| SHELL | 1 | n₹ |
|---------------------------|-------|-------|
| | WHITE | IVORY |
| Bowl W. B. 385X320X180 | 3,200 | 4,000 |



| SEINE | | In ₹ |
|---------------------------|-------|-------|
| | WHITE | IVORY |
| Bowl W. B. 380X380X120 | 3,000 | 3,750 |



| ORCHID WITH TAP HOLE | In₹ | |
|---------------------------|-------|--|
| | WHITE | |
| Bowl W. B. 415X300X130 | 2,500 | |

 $All \ dimensions \ in \ mm \ tolerance \ +5\% \ for \ below \ 200mm \ and \ +3\% \ for \ above \ 200mm \ | \ Colours \ shown \ here \ are \ as \ close \ to \ actual \ sanitaryware \ as \ printing \ process \ will \ allow \ process \ printing \ process \ will \ allow \ process \ printing \ process \ will \ allow \ process \ printing \ process \ pro$



Models



MOON - OVAL Table Top W. B. 550X350X145

 $All \ dimensions \ in \ mm \ tolerance \ +5\% \ for \ below \ 200mm \ and \ +3\% \ for \ above \ 200mm \ | \ Colours \ shown \ here \ are \ as \ close \ to \ actual \ sanitary ware \ as \ printing \ process \ will \ allow \ process \ process$



RAK-FEELING





RAK CERAMICS | 2020



RAK-FEELING

Models



STFEECT5000514A



55 CMSTFEECT5500514A

| In₹ Wash Basin 14,000 Click Clack (IDUO000514A) 2,000 550X350X130



STFEECT4200514A

 Wash Basin
 12,000

 Click Clack (IDUO000514A)
 2,000

 420X420X130
 20X420X130



Ceramic Click-Clack Pop-Up Waste
IDUO000514A

Ceramic Free-Flow Waste In ₹ 2,000



52 CMRST23514A

500 505 514 503 504

Hidden Fixations In ₹
Water Closet 26,000
Resort Seat & Cover Thin Matt 520X365X340

MATT WHITE

MATT GREIGE

MATT CAPPUCCINO

MATT GREY

MATT BLACK



Note:

All dimensions in mm tolerance ±5% for below 200mm and ±3% for above 200mm | Tutte le dimensioni hanno una tolleranza di ±5% mm al di sotto dei 200mm e di ±3% mm al disopra dei 200mm | Toutes les dimensions en mm tolérance ±5% pour moins de 200mm et ±3% pour plus de 200mm | Todas las medidas en mm con tolerancia de 5% para menos de 200mm y 3% para más de 200mm | Alle Abmessungen in mm, Toleranz ± 5% für unter 200mm, und ±3% für über 200mm | Все размеры указаны в мм, погрешность ±5% ниже 200 мм и ±3% выше 200 мм

RAK-FEELING







RAK CERAMICS | 2020















RAK-SENSATION

Models



55 CM STSENFS5501AWHA 550X460X900

Hidden Fixations



35,000

55 CM STSENFS5500AWHA 550X460X900

Hidden Fixations No Tap Hole



60 CM STSENCT6000AWHA 600X380X150

In₹

35,000



COMPACT 52 CM STSENWC1446AWHA WHITE

Water Closet Urea Soft Close SC 520X380X430 18,000 4,000 22,000 Hidden Fixations



COMPACT 48 CM STSENWC1447AWHA

Water Closet Urea Soft Close SC 485X380X430 Hidden Fixations

18,000 4,000 22,000



RAK-SENSATION








UNDER COUNTER



Models



3,000 3,750





3,500

| ROSA | In ₹ | CLICK CLACK |
|---------------|---------------|---------------------|
| Under Counter | WHITE IVORY | Ceramic Click Clack |
| 570X420X200 | 1,900 2,375 | Pop-Up Waste 1 1/4" |
| 500X410X195 | 1 700 2 125 | |

 $All \ dimensions \ in \ mm \ tolerance \ +5\% \ for \ below \ 200mm \ and \ +3\% \ for \ above \ 200mm \ | \ Colours \ shown \ here \ are \ as \ close \ to \ actual \ sanitaryware \ as \ printing \ process \ will \ allow \ process \ printing \ process \ will \ allow \ process \ printing \ process \ will \ allow \ process \ printing \ process \ pro$

Under Counter 515X365X205

OVER COUNTER





Models



All dimensions in mm tolerance +5% for below 200mm and +3% for above 200mm | Colours shown here are as close to actual sanitaryware as printing process will allow



OVER COUNTER

Models



| LAVA | In ₹ |
|-------------------------------|--------|
| | WHITE |
| Cabinet Basin 1010X460X170 | 10,000 |



| CRYSTAL | In ₹ |
|---------------|--------|
| | WHITE |
| Cabinet Basin | 10,000 |
| 1010X460X140 | |



| SPIRIT | In ₹ |
|------------------------------|-------|
| | WHITE |
| Cabinet Basin 810X460X145 | 8,000 |



In ₹ CRYSTAL Cabinet Basin 810X460X140 8,000



| LAVA | In₹ |
|---------------|-------|
| | WHITE |
| Cabinet Basin | 8,000 |
| 810X460X170 | |



| SPIRIT | In ₹ |
|---------------|-------|
| | WHITE |
| Cabinet Basin | 7,000 |
| 710X460X145 | |



| LAVA | ın ₹ |
|---------------|-------|
| | WHITE |
| Cabinet Basin | 7,000 |
| 710X465X170 | |



| LAVA | In₹ |
|---------------|-------|
| | WHITE |
| Cabinet Basin | 6,000 |
| 610X465X170 | |



7,500 560X325X135



7,500 550X330X130

All dimensions in mm tolerance +5% for below 200mm and +3% for above 200mm | Colours shown here are as close to actual sanitaryware as printing process will allow

OVER COUNTER



Models



| MOON | In₹ |
|----------------------------|-------------|
| | WHITE IVORY |
| Counter Top 410X410X190 | 4,000 5,000 |



| GEM | | In ₹ |
|-----------------------------|-------|-------|
| | WHITE | |
| Over Counter 560X435X210 | 3,700 | 4,625 |



| MIRA | | In ₹ |
|-----------------------------|-------|-------|
| | WHITE | IVORY |
| Over Counter 560X475X210 | 2,500 | 3,125 |



| JESSICA | | In ₹ |
|--------------------------|----------------|-------|
| | WHITE 2,400 | IVORY |
| Over Counter 530X435X230 | 2,400 | 3,000 |



| ORCHID OVAL | | In ₹ |
|----------------------------------|-------|-------|
| | WHITE | IVORY |
| Oval Over Counter 560X470X185 | 2,000 | 2,500 |



| ORCHID ROUND | | In ₹ |
|---------------|-------|-------|
| Round 15" DIA | WHITE | IVORY |
| 385X385X150 | 1,800 | 2,250 |



| CLICK CLACK | In₹ |
|---------------------|-------|
| Ceramic Click Clack | 3,500 |
| Pop-Up Waste 1 1/4" | |

All dimensions in mm tolerance +5% for below 200mm and +3% for above 200mm | Colours shown here are as close to actual sanitaryware as printing process will allow



INTEGRATED WASH BASIN







| PRIMUS | III X |
|---------------------|--------|
| Integrated | WHITE |
| Half Pedestal Basin | 13,000 |

465X400X490



| In₹ |
|--------|
| WHITE |
| 11,000 |
| |



| GEM - RECTANGLE | In₹ |
|--|----------------|
| Integrated Rectangle 440X440X340 | WHITE 7,500 |



| Integrated | WHITE |
|---------------------|-------|
| Half Pedestal Basin | 6.500 |
| 500X440X360 | 0,500 |



| GEM - CURVE | in s |
|------------------------------------|----------------|
| Integrated Curve 470X430X360 | WHITE 6,000 |
| 47074307300 | |



| NANLA | ` |
|--|----------------|
| Integrated Half Pedestal Basin 550X460X380 | WHITE 5,500 |

All dimensions in mm tolerance +5% for below 200mm and +3% for above 200mm | Colours shown here are as close to actual sanitaryware as printing process will allow

REGULAR WASH BASIN

WASH BASINS

Models



| ТАМРА | | In ₹ |
|-------------|-------|-------|
| Wash Basin | WHITE | IVORY |
| 450X375X175 | 1,400 | 1,750 |



| ORCHID 21" X 17" | In ₹ |
|------------------|-------|
| Wash Basin | WHITE |
| 520X430X215 | 1,600 |



| ORCHID 18 X14 | III X |
|---------------|-------|
| Wash Basin | WHITE |
| 460X345X210 | 1,400 |



| CORNER | | in < |
|--------------------|-------|-------|
| Wash Basin 16"X16" | WHITE | IVORY |
| 400X400X205 | 1,400 | 1,750 |



| COMPACT SLIM | | In ₹ |
|----------------|-------|-------|
| Wash Basin 450 | WHITE | IVORY |
| 450X215X180 | 1,300 | 1,625 |



| FLORA MINI | | In ₹ |
|--------------------|-------|-------|
| Wash Basin 18"X12" | WHITE | IVORY |
| 450X300X200 | 1,300 | 1,625 |





All dimensions in mm tolerance +5% for below 200mm and +3% for above 200mm | Colours shown here are as close to actual sanitaryware as printing process will allow



WASH BASINS FULL PEDESTAL



Models



| MAGNUM | | In₹ |
|---|-------------------------|----------------|
| Wash Basin Liwa Full Pedestal 750X470X200 | WHITE 6,000 2,700 | 7,500 3,375 |
| | 8,700 | 10,875 |



| MISTRAL | | In ₹ |
|--------------------------------------|-------|--------|
| | WHITE | IVORY |
| Wash Basin | 5,500 | 6,875 |
| Mistral Full Pedestal 650X485X195 | 3,000 | 3,750 |
| 0307.1037.133 | 8,500 | 10,625 |



| RONDO | | In ₹ |
|----------------------|----------------|-------|
| | WHITE | IVORY |
| Wash Basin | WHITE 5,000 | |
| Rondol Full Pedestal | 2,700 | 3,375 |
| 610X465X170 | | |
| 0207007.27 0 | 7,700 | 9,625 |



| VENICE | | In ₹ |
|---|-------------------------|----------------|
| Wash Basin Venice Full Pedestal 650X510X235 | WHITE 4,500 2,400 | 5,625 3,000 |
| | 6,900 | 8,625 |



| CASPAR | In₹ |
|---|-------------------------|
| Wash Basin Caspar Full Pedestal 560X470X140 | WHITE 4,900 2,400 |
| | 7,300 |



| RIVIERA | | In ₹ |
|---|----------------|----------------|
| Wash Basin Flora 20 Full Pedestal 560X440X195 | 4,000 2,000 | 5,000 2,500 |
| | 6,000 | 7,500 |

 $All \ dimensions \ in \ mm \ tolerance \ +5\% \ for \ below \ 200mm \ and \ +3\% \ for \ above \ 200mm \ | \ Colours \ shown \ here \ are \ as \ close \ to \ actual \ sanitaryware \ as \ printing \ process \ will \ allow \ process \ printing \ process \ will \ allow \ process \ printing \ process \ will \ allow \ process \ printing \ process \ will \ allow \ process \ printing \ process \ proc$

CASPAR Wash Basin Full Pedestal 560X470X140

WASH BASINS FULL PEDESTAL WASH BASINS

Models



| LIWA | | In ₹ |
|---|-------------------------|----------------|
| Wash Basin Liwa Full Pedestal 635X530X225 | WHITE 2,800 2,700 | 3,500 3,375 |
| | 5,500 | 6,875 |



| NEO | In ₹ |
|--|-------------------------|
| Wash Basin Neo Full Pedestal 570X420X190 | WHITE 2,600 2,600 |
| | 5,200 |



| KARLA | | In ₹ |
|--|-------------------------|-------------------------|
| Wash Basin Karla Full Pedestal 605X485X210 | WHITE 2,200 2,000 | IVORY 2,750 2,500 |
| | 4,200 | 5,250 |



| COMPACT | | In ₹ |
|--|-------------------------|-------------------------|
| Wash Basin Compact Full Pedestal 550X410X195 | WHITE 2,300 2,000 | IVORY 2,875 2,500 |
| | 4,300 | 5,375 |



| Wash Basin Crema Full Pedestal 510X400X120 | HITE 2,100 2,100 1,200 |
|--|---------------------------------|



| FLORA 22 | | In ₹ |
|---|----------------------------------|----------------------------------|
| Wash Basin 22"X18" Flora 22 Full Pedestal 555X450X205 | WHITE 1,900 2,000 3,900 | IVORY 2,375 2,500 4,875 |
| | | |



| In ₹ |
|-------|
| WHITE |
| 1,850 |
| 1,850 |
| 3,700 |
| |



| | In₹ |
|-------|-------------------------|
| WHITE | IVORY |
| 1,700 | 2,125 |
| 2,000 | 2,500 |
| | |
| 3,700 | 4,625 |
| | WHITE 1,700 2,000 |



| FLORA 20 | | In ₹ |
|---|----------------------------------|-------------------------|
| Wash Basin 20"X16" Flora 20 Full Pedestal 510X405X185 | WHITE 1,450 2,000 3,450 | 1,813 2,500 4,313 |
| | | |



| TAMPA | | In₹ |
|------------------------|-------|-------|
| Wash Basin | WHITE | 1,750 |
| Flora 18 Full Pedestal | 1,400 | 2,500 |
| 450X375X175 | 2,000 | 4,250 |



| FLORA 18 | | In ₹ |
|------------------------|-------|-------|
| | WHITE | IVORY |
| Wash Basin 18"X14" | 1,350 | 1,688 |
| Flora 18 Full Pedestal | 2,000 | 2,500 |
| 450X360X195 | | |
| | 3,350 | 4,188 |

All dimensions in mm tolerance +5% for below 200mm and +3% for above 200mm | Colours shown here are as close to actual sanitaryware as printing process will allow





Models



| MISTRAL | | In ₹ |
|-----------------------------------|-------|--------|
| | WHITE | IVORY |
| Wash Basin | 5,500 | 6,875 |
| Mistral Half Pedestal 650X485X195 | 2,700 | 3,375 |
| | 8,200 | 10,250 |



| MISTRAL | | In ₹ |
|--|-------------------------|----------------|
| Wash Basin Mistral Half Pedestal 510X395X160 | WHITE 4,750 2,700 | 5,938 3,375 |
| | 7,450 | 9,313 |



| RONDO | | In₹ |
|---------------------------------|-------|-------|
| | WHITE | IVORY |
| Wash Basin | 5,000 | 6,250 |
| Rondo Half Pedestal 610X465X170 | 2,100 | 2,625 |
| | 7,100 | 8,875 |

Notes

All dimensions in mm tolerance +5% for below 200mm and +3% for above 200mm | Colours shown here are as close to actual sanitaryware as printing process will allow

WASH BASINS HALF PEDESTAL



Models



| VENICE | | In ₹ |
|---|-------------------------|-------------------------|
| Wash Basin Venice Half Pedestal 650X510X235 | WHITE 4,500 1,600 | IVORY 5,625 2,000 |
| OSONSIONESS | 6,100 | 7,625 |



| VENICE | | In₹ |
|-------------------------------------|----------------|----------------|
| Wash Basin | WHITE 2,600 | IVORY 3,250 |
| Universal Half Pedestal 520X400X185 | 2,600 1,600 | 2,000 |
| | 4,200 | 5,250 |



| NEO | In ₹ |
|-------------------|-------|
| | WHITE |
| Wash Basin | 2,600 |
| Neo Half Pedestal | 2,500 |
| 570X420X190 | |
| | 5,100 |



| KIDO | In ₹ |
|---|-------------------------|
| Wash Basin Kido Half Pedestal 470X350X190 | WHITE 2,300 1,800 |
| | 4,100 |



| KARLA | | In ₹ |
|-------------------------------------|-------|-------|
| | WHITE | IVORY |
| Wash Basin | 2,200 | 2,750 |
| Universal Half Pedestal 605X485X210 | 1,600 | 2,000 |
| | 3,800 | 4,750 |



| COMPACT | | In ₹ |
|-----------------------------------|----------------|-------|
| | WHITE | IVORY |
| Wash Basin | 2,300 | 2,875 |
| Compact Half Pedestal 550X410X195 | 2,300 1,600 | 2,000 |
| | 3,900 | 4,875 |



| Wash Basin 4,900 2,375 Universal Half Pedestal 5,000 4,375 5,000 4,375 | KARLA | | In ₹ |
|--|-------------------------|----------------|----------------|
| | Universal Half Pedestal | 1,900 1,600 | 2,375 2,000 |



| SPORTY | In ₹ |
|---|-------------------------|
| Wash Basin Sporty Half Pedestal 465X360X170 | WHITE 1,850 1,850 |
| | 3,700 |



| FLORA 22 | | In₹ |
|-----------------------------------|----------------|----------------|
| Wash Basin 22"X18" | WHITE 1,900 | IVORY 2.375 |
| Compact Half Pedestal 555X450X205 | 1,600 | 2,000 |
| 333X 130X203 | 3,500 | 4,375 |



| ORCHID | | In ₹ |
|-------------------------|-------|-------|
| Wash Basin | WHITE | 2,125 |
| Universal Half Pedestal | 1,700 | 2,000 |
| 560X400X215 | 1,600 | 4,125 |



| FLORA 20 | | In₹ |
|--|-------------------------|----------------|
| Wash Basin 20"X16" Universal Half Pedestal 510X405X185 | WHITE 1,450 1,600 | 1,813 2,000 |
| 310/403/103 | 3,050 | 3,813 |

All dimensions in mm tolerance +5% for below 200mm and +3% for above 200mm | Colours shown here are as close to actual sanitaryware as printing process will allow



SEMI RECESSED

Models



| NOVA 46 CM | In ₹ |
|--------------------|-------|
| Semi Recessed W.B. | WHITE |
| 460X460X150 | 9,000 |



| ROVER | In₹ |
|--------------------|-------|
| Semi Recessed W.B. | WHITE |
| 510X460X160 | 7,000 |
| 460X415X130 | 6,000 |
| 410X410X150 | 5,000 |



| COMPACT 55 CM | In₹ |
|--------------------|-------|
| Semi Recessed W.B. | WHITE |
| 550X415X195 | 6,000 |



 SUMMIT 50 CM
 In ₹

 Semi Recessed W.B.
 WHITE

 500X380X170
 5,500



| In₹ |
|-------|
| WHITE |
| 5,000 |
| |



| COMPACT 40 CM | In ₹ |
|--------------------|-------|
| Semi Recessed W.B. | WHITE |
| 400X325X175 | 5,000 |



| SERIES 52 CM | In ₹ |
|--------------------|-------|
| Semi Recessed W.B. | WHITE |
| 520X425X190 | 4,750 |
| | |



| SERIES 42 CM | In₹ |
|--------------------|-------|
| Semi Recessed W.B. | WHITE |
| 420X350X175 | 4,750 |



Notes

All dimensions in mm tolerance +5% for below 200mm and +3% for above 200mm | Colours shown here are as close to actual sanitaryware as printing process will allow

CLOAKROOM WASH BASIN



Models



RAK-RESERVA WING RIGHT 75 CM In ₹

WHITE
12,000



RAK-RESERVA WING LEFT 75 CM In ₹

WHITE
750X510X185 12,000



WHITE 675X430X165 11,000



RAK-GINA LEFT 67 CM In ₹

WHITE
675X430X165 11,000

Notes

 $All \ dimensions \ in \ mm \ tolerance \ +5\% \ for \ below \ 200mm \ and \ +3\% \ for \ above \ 200mm \ | \ Colours \ shown \ here \ are \ as \ close \ to \ actual \ sanitaryware \ as \ printing \ process \ will \ allow \ process \ process$



PANS & URINALS





| NIA | \ |
|-------------------------------------|--------|
| | WHITE |
| Urinal (With Sensor) 290X330X690 | 16,500 |
| Urinal Connector | 1,350 |



| | WHITE |
|--|-------|
| Electronic sensor urinal flush available | 9,000 |
| 355X340X575 | |



| RECTA | | In ₹ |
|-----------------------|-------|-------|
| | WHITE | IVORY |
| Urinal 620X330X310 | 7,500 | 9,375 |



| | WHITE |
|-------------|-------|
| Urinal | 4,400 |
| 290X350X500 | |



| OTIS | In ₹ |
|-------------|-------|
| | WHITE |
| Urinal | 3,900 |
| 26073007400 | |



| JAZIRA | | ın x |
|--|-------|-------|
| | WHITE | IVORY |
| Urinal | | |
| 365X400X590 (LARGE) 355X330X445 (SMALL) | 4,200 | 5,250 |
| 355X330X445 (SMALL) | 3,200 | 4,000 |
| | | |



| Sensor Urinal - Imported | 11,000 |
|--------------------------|--------|
| Sensor Urinal - Domestic | 8000 |

Notes

All dimensions in mm tolerance +5% for below 200mm and +3% for above 200mm | Colours shown here are as close to actual sanitaryware as printing process will allow

PANS & URINALS



Models



| URINAL PARTITION | | III X |
|------------------|-------|----------------|
| | WHITE | IVORY |
| 365X140X800 | 2,200 | 1VORY 2,750 |



| FLAT BACK URINAL | | In₹ |
|------------------|-------|---------------|
| Urinal | WHITE | IVORY 2063 |
| 26073257450 | 1,650 | 2063 |



| P TRAP | In ₹ |
|-------------|----------------------------|
| 365X155X205 | WHITE IVORY 420 525 |



| SQUATTING URINAL | | III \ |
|------------------|-------|----------------|
| | WHITE | IVORY |
| Urinal | 2,000 | 1VORY 2,500 |
| 450X350X100 | | |



| ASIAN PAN | In ₹ |
|-------------|--------------------------------|
| 510X390X200 | WHITE IVORY 2,200 2,750 |



| 313371 <u>2</u> 3 | | |
|-------------------|----------------|-------|
| | WHITE | IVORY |
| Pan 23" | WHITE 2,100 | 2,625 |
| 580X430X300 | | |



| ORISSA 21" | | In₹ |
|-------------|-------|-------|
| | WHITE | IVORY |
| Pan 21" | 1,900 | 2,375 |
| 535X405X300 | | |

Notes

All dimensions in mm tolerance +5% for below 200mm and +3% for above 200mm | Colours shown here are as close to actual sanitaryware as printing process will allow



KITCHEN & LAB SINKS



DREAM 1 External overflow optional 101 X 51 CM

KITCHEN & LAB SINKS



Models



101 X 51 X 22 CM Waste Fitting Kit For Dream SI-MX20D1 Pvc Bottle Trap 1 1/2" X 40M



WHITE 75 X45 X 25 CM 25,000



DREAM 2 In ₹ WHITE 101 X 51 X 22 CM 24,000 Waste Fitting Kit For Dream SI-MX20D2 5,000 700 Pvc Bottle Trap 1 1/2" X 40M External overflow optional



WHITE 60 X 47 X20 CM 16,000



WHITE

24,000

5,000 700



5,000

Notes

52 X 39 X 49 CM

SS GRILL

All dimensions in mm tolerance +5% for below 200mm and +3% for above 200mm | Colours shown here are as close to actual sanitaryware as printing process will allow

16,000 7,000

RAK CERAMICS | 2020 67



RAK - SPECIAL NEEDS

≶ 🔥 70 CM

Models



RAK-Special Needs bathroom suite has been created to provide comfortable convenience to customers with additional needs. Apart from its broad dimensions for comfortable use, the suite is also provided with support

Special Needs is available in close coupled, back to wall and wall hung formats and alpine white colour.



FLOOR MOUNTED 75 CM Comfort Height 48 CM Rimless (750 mm) CC BTW/C (PTrap) WC Fixing Screws Water Tank 4,455 Dual Flush Mechanism Disables Ring Seat 750X370X830 All ₹2539



| BACK TO WALL 52 CM | In₹ |
|--|-------------|
| Comfort Height 48 CM Rimless BTW/C (P Trap) (52 CM) WC Fixing Screws | 14,751 - |
| Disables Ring Seat 520X360X455 | 3,333 |
| | 18,084 |



| BACK TO WALL 70 CM | In₹ |
|--------------------------------|--------|
| Comfort Height 48 CM | |
| Rimless BTW WC 700 MM (P Trap) | 14,751 |
| WC Fixing Screws | - |
| Disables Ring Seat | 3,333 |
| 700X365X455 | 18,084 |
| | |



| BELLA 61 CM | in s |
|---------------------------|-------|
| Wash Basin 1TH (Disabled) | 8,899 |
| 610X245X510 | |



| WALL HUNG 70 CM | In ₹ |
|-------------------------------|--------|
| Comfort Height 48 CM | |
| Rimless WH WC 700 MM (P Trap) | 14,900 |
| WC Fixing Screws | - |
| Disables Ring Seat | 3,333 |
| 700X375X455 | 18,233 |
| | |



7,000

Domestic Hand rail - Pair

RAK - SPECIAL NEEDS









VANITY

Models




PVC Vanity 14,893
Basin, 5,118
Mirror θ Side Cabinet 8,338
Cabinet Size: 700 X 460 X 500 mm

Mirror Size: 700 X 730 mm

FLAIR In ₹

PVC Vanity 15,735
Basin 5,247
Mirror & Side Cabinet 6,737
Cabinet Size: 700 X 460 X 470 mm
Mirror Size: 510 X 130 X 700 mm



PVC Vanity 14,678
Basin 4,964
Mirror θ Side Cabinet 8,496
Cabinet Size: 700 X 460 X 520 mm
Mirror Size: 890 X 690 mm



PVC Vanity 13,449
Basin, 4,167
Mirror Cabinet (Sliding Door) 7,583
25,199

Cabinet Size: 600 X 460 X 520 mm Mirror Size: 600 X 700 mm



PVC Vanity 17,378
Basin 4,865
Mirror Side Cabinet 2,431
24,674

Cabinet Size: 600 X 460 X 480 mm Mirror Size: 530 X 720 mm



PVC Vanity 12,006
Basin 5,644
Mirror 2,824
20,474

Cabinet Size: 600 X 460 X 420 mm Mirror Size: 600 X 800 mm

Notes

All dimensions in mm tolerance +5% for below 200mm and +3% for above 200mm | Colours shown here are as close to actual sanitaryware as printing process will allow

VANITY WASH BASINS

Models



 PVC Vanity
 12,456

 Basin,
 3,833

 Mirror Cabinet
 2,610

 18,899

Cabinet Size: 600 X 460 X 470 mm Mirror Size: 600 X 700 mm



 PVC Vanity
 10,471

 Basin,
 4,024

 Mirror Cabinet
 2,829

 17,324

Cabinet Size: 530 X 460 X 460 mm Mirror Size: 500 X 800 mm



 PVC Vanity
 10,000

 Basin,
 4,509

 Mirror Cabinet
 2,900

 17,409

Cabinet Size: 600 X 480 X 480 mm Mirror Size: 550 X 800 mm



Notes

 $All \ dimensions \ in \ mm \ tolerance \ +5\% \ for \ below \ 200mm \ and \ +3\% \ for \ above \ 200mm \ | \ Colours \ shown \ here \ are \ as \ close \ to \ actual \ sanitaryware \ as \ printing \ process \ will \ allow \ process \ printing \ process \ will \ allow \ process \ printing \ process \ will \ allow \ process \ printing \ process \ pro$



INTRODUCING SMART PACK FOR SMART PEOPLE











Regular EWC - White EUWCSPKWHOPA - ₹ 4,100

Regular EWC – Ivory EUWCSPKNIOPA - ₹ 4,915

Popular WC – White
POWCSPKWHOPA - ₹ 3,900

Popular WC – Ivory POWCSPKNIOPA - ₹ 4,665

P TRAP EWC - White EUWCPTSPKWHOPA - ₹ 4,100

P TRAP EWC – Ivory

Ease of handling and Storage

Innovative Solution

Cost Effective

Available in White and New Ivory

Available in EWC Regular and EWC Popular

E.W.C. P &S TRAP





Models



| ANGLO INDIAN EWC | in s |
|---|-------|
| | WHITE |
| S & P Trap | 5,145 |
| Anglo Indian PP Seat Cover 570X455X415 | 1,400 |
| | 6.545 |



| E.W.C.CONCLALLD | ` |
|--|-------|
| S Trap Popular PP Seat Cover 600X365X395 | WHITE |
| | 2,700 |
| | 850 |
| | 3,550 |
| | |



| E.W.C. S TRAP | | ln ₹ |
|-----------------------|-------------|-------|
| | WHITE | IVORY |
| S Trap 560X360X390 | WHITE 2,000 | 2,500 |



| E.W.C. P TRAP | | III X |
|---------------|-------|-------|
| | WHITE | IVORY |
| P Trap | 2,000 | 2,500 |
| 530X360X390 | | ' |



| POPULAR E.W.C. | | III X |
|----------------|-------|-------|
| S Trap | WHITE | IVORY |
| 500X360X390 | 1,800 | 2,250 |

| SEAT COVER | | In₹ |
|---|--|---------------------------------------|
| Std. PP Soft Clos Seat Cover Seat Cover with Jet Spray Standard PP Seat Cover Popular PP Seat Cover Economy PP Seat Cover | WHITE 1,500 1,100 950 850 650 | 1,725 1,265 1,093 978 748 |

Notes

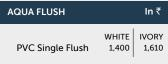
 $All \ dimensions \ in \ mm \ tolerance \ +5\% \ for \ below \ 200mm \ and \ +3\% \ for \ above \ 200mm \ | \ Colours \ shown \ here \ are \ as \ close \ to \ actual \ sanitaryware \ as \ printing \ process \ will \ allow \ process \ process \ will \ allow \ process \ process$



CISTERN & HEALTH FAUCETS

Models

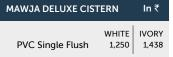






| AQUA FLUSH | | In₹ |
|----------------|----------------|---------------|
| PVC Dual Flush | WHITE 1,700 | IVORY 1955 |







MAWJA DELUXE CISTERN In ₹

WHITE IVORY
1,700 1,955







| LLC | In ₹ |
|-----------------------|-------|
| Ceramic LLC With Dual | WHITE |
| Flush | 4500 |


Notes

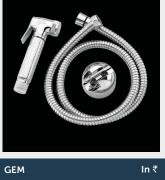
All dimensions in mm tolerance +5% for below 200mm and +3% for above 200mm | Colours shown here are as close to actual sanitaryware as printing process will allow

CISTERN & HEALTH FAUCETS



Models









Seat Cover with Jet Spray

WHITE IVORY 1,100

Health Faucet with SS CP extensible tube & hook (Brass)

CHROME 1,500





900

Notes

All dimensions in mm tolerance +5% for below 200mm and +3% for above 200mm | Colours shown here are as close to actual sanitaryware as printing process will allow

RAK CERAMICS | 2020 75



CONTROL PLATES

Models



KUBE CHROME BLACK SATIN CHROME - Control Plate 4X18X290 3,350



KUBE WHITE CHROME CHROME - Control Plate 4X18X290



KUBE CHROME WHITE
WHITE - Control Plate
4X18X290 2,850



KUBE FULL CHROME CHROME - Control Plate 4X18X290 1,800



KUBE BLACK CHROME CHROME - Control Plate 4X18X290



3,200

KUBE BLACK SATIN CHROME
CHROME - Control Plate
4X18X290
3,100



GLOBE BLACK CHROME
Control Plate
4X18X290
3,100



GLOBE WHITE CHROME
Control Plate
4X18X290
1,800



3,350

2,750

GLOBE CHROME WHITE CHROME - Control Plate 4X18X290



GLOBE FULL CHROME FULL CHROME - Control Plate 4X18X290 1,600



GLOBE SATIN CHROME - Control Plate 4X18X290

2,100



GLOBE WHITE
SATIN CHROME - Control Plate
4X18X290
1,700



RAK-EUROPA



Models









Paper Holder In ₹ 820





Big Soap Holder In ₹ 820





RAK PRIVILEGE STORES - PAN INDIA

EAST

BATH N ROOM

Donar Chawk, D. M. C Campus, Darbhanga, Bihar - 846 003.

Mob.: 93349 25723

CERAMIC CITY

N H 31, Opp P W D Guest House, Near D C Singh (Petrol Pump), Begusarai,

Bihar - 851101. Mob.: 9835272311

GRIH VATIKA

Janpul Chawak, Motihari, Bihar.

Mob.: 9572844226

TRADE INDIA

Lawkhowar Road, Haibargaon Bazar,

Nagon - 782002, Assam. Mob.: 9435060504

NORTH

BUILDCON

24, Shopping Center, Kota, Rajasthan - 324006

Mob: 9829236010

BEHARIJI CEMENT,

Subhash Nagar near Eidgah tirah Shahjahanpur - 242001

Tel: 9793007400

SOUTH

BRAND ZONE Nr Railway Station, NH 744,

Kottarakkara, Kollam, Kerala. Mob: 9447034010 | Tel.: 0474-2450740

BENOY MARBLES & GRANITES

TC-3 /323, Ambala Nagar, Kowdiar, P. O., Thiruvananthapuram, Kerala - 695005.

Mob.: 8589876060

C S AGENCIES & ELECTRICALS

18 Mile, Mamom. P. O

Thiruvananthapuram, Kerala- 695305 Mob.: 9349636108 | Tel.: 0470-2626463

PULARI HARDWARE

NMC XIII / 389-3, Pazhakutty, Neduamgnadu, Trivandrum, Kerala

Mob: 9446971150

PAN CERAMICS

Pitapuram road, Near APSP, Above Syndicate Bank, Kakinada, Andhra Pradesh 533005.

Mob.: 9966966999

PATEL MARKETING

8-3-833 / 161, Srinagal Colony Main Road, Kamalapuri Colony, Hyderabad - 500073.

Mob.: 9949614000

TARA SANITARY WARES AND TILES Goodwill Tower, Pattom, Plamoodu, Kerala, Thiruvananthapuram-695004.

Mob: 9447055212

ABC SALES CORPORATION -KANHANGAD White House Tower, North Kottachery,

Kanhangad - 671315, Kasargod (Dt), Kerala.

Ph: 0467 2217516,17,18.

Abc Esquire, Nh -Perumba,

ABC SALES CORPORATION - KANNUR

Stc Tower, Nh Thana, Kannur Dt.,

Kerala - 670012.

Phone: 0497-2767888/2764666.

ABC SALES CORPORATION - THALIPARAMBU

Abc House, National Highway, Taliparamba, Kannur, Kerala - 670141 Phone: 0460-2205831 / 2209871.

ABC SALES CORPORATION - PAYYANNUR

Payyannur, Kannur (Dt), Kerala, Pin: 670 307 Phone: 04985207576, 8606134141.

ALEX & ARMS CERAMICA

#90, Jawaharlal Nehru Road (100 Ft Road) Vadapalani, Chennai - 600026 Alexandarms@Yahoo.com 9176004163,9087004161

KOHINOOR ELECTRICAL & SANITARY

Palace Rd, Changanacherry, Dist: Kottayam, MOB: 8943335803

THOTTUMKAL TRADING COMPANY

Karimkunnam. P.O-685586, Thodupzha, Idukki (Dt.), Kerala

Mob: 8943341604

MADONA MARBLES & GRANITES Viii/880, MCRD, Pakkil, PO Kottayam

MOB: 8943341604

MELETHIL HARDWARES

Pathanamthitta District Adoor

MOB: 9847663300 LAND LINE: 04734227405 KAITHARAN BUILDWARE

IX / 600C, Aluva Mala Road, Kurumassery - 683579, Ernakulam Dist.

Mob: 8943341604

VIJAYA HARDWARE & SANITARY

Thodupuzha, Idukki MOB: 9447446327

LAND LINE: 0486-2226691,92

M M MARBLE AND GRANITES

3331-A, A1, A2, A3, A5, OPP AMALA HOSPITAL, KEEZHUR, VI KANNUR - 670703

MOB: 9526406111

CORE STONES

S NO 16 PARIPPAYICHENGALAYI KANNUR - 670631 States: Kerala

MOB: 9746752646

OUR OWN MARBLE HOUSE

THRISSUR Rd, IRINJALAKUDA THRISSUR

MOB: 9847688675

SHAKTHI TILES

No.91 Adhinath Trade Complex

200ft road, Madhavaram, Chennai - 600060 E-mail - shakthitiles2013@gmail.com

7299936789.

WEST

BS HOME STORE

Plot No.48, Sahney Sujan Park, Bibwewadi Kondhwa Road, Opp. Godrei Showroom, Lullanagar, Pune - 411040

Mob: 9860053595/9921230230 Tel.: 020-30241010/11

KABIR ENTERPRISES

Plot No. 134, Zone-II, M.P. Nagar-Bhopal.

Mob.: 0755-4283440

MAYUR SALES CORPORATION

Opp Hanuman Mandir,

Near Ajinkya Honda, Barshi Road,

Latur - 413215.

Mob.: 9921184999

NATURAL STONE Shelke Tower,

Behind Big Bazar, Kolhapur-416008.

Mob.: 7276006514

BHAGYASHRI CERAMICS

Lot No. 20, New Subhedar Lay Out, Opposite Bharat Petrol Pump, Hudkeshwar Road. NAGPUR 440024 (MAHARASHTRA)

RAJ SALES CORPORATION

Chandal Layout, Ghat Rd, Wadi, Nagpur-440030.

Mob.: 9823078388

SHREENATH MARBLES & GRANITES 89-ED, Scheme No 94, Ring Road,

Near Malviya Nagar Square, INDORE. Mob.: 8889277711/31/41/51/91

SHUBHAM SALES

Plot No 104,

Ram Das Peth, Nagpur-440018.

Mob.: 9326657395

RAK OFFICES, ORIENTATION AND DISPLAY CENTERS

EAST

BHUBANESWAR

Plot no-1127/3015, 1st Floor, Lane-2, Govind Prasad, Unit-32, Jayadurga Nagar, Bomikhal, Bhubaneswar-751006, (INDIA).

Mob.: 9238000120, 9238010071

KOLKATA

11A/1D, East Topsia Road, Garg House, 3rd Floor, Opp. Fleming Hospital, Kolkata-700046, WB, (INDIA). Tel. +91-33-46020541

NORTH

CHANDIGARH

SCO 9A, 1st Floor, Madhya Marg, Sector 7C, Chandigarh-160019, (INDIA).

Tel: 0172- 4026052

GURUGRAM

CHENNAI

SCO-310, Sector-29, Huda City Centre, Gurugram - 122001

Amient House, New No.7 Old No 3- A

First Floor, Kodambakkam High Road,

Nungambakkam, Chennai-600034, (INDIA).

Mob.: 8745009998

Tel: 044 48545434

SOUTH

BANGALORE

#116, Unit no 108, 1st floor, Pride Hulkul, Opposite to Passport Office, Lalbagh Road, Bangalore-560027. Tel: 080 41710394

SAMALKOT P.B. NO. 11, Ida Peddapuram, Adb Road, Samalkot East, Godavari District, AP- 533440, (India). Tel: 91 884 2329344

WEST

AHMEDABAD

102-103, Shilp Aaron, Sindhu Bhavan Road, Nr-Pakwan Cross Road. Ahmedabad -380054, Gujarat, (INDIA). Tel: 079-29705205

MUMBAI: SANTACRUZ

Dheeraj Heritage, 19, 1st Floor, Junction of Milan Subway, S. V. Road, Santacruz (W), Mumbai - 400054, (INDIA).

2nd Floor, New Commercial Wing, Vikas Paradise, LBS Road, Near Santoshi Mata Mandir, Mulund West, Mumbai, Tel.: 022-26605 938/937 Maharashtra-400080, (INDIA). Tel.: 91-25923233/34

COCHIN

Highway Heights, 2nd & 3rd Floor,

Kochi-682032, (INDIA).

MUMBAI: MULUND

National Highway Bypass, Thammanam,

Tel: 0484-2985535, Mob.: 9288955281

MORBI

1st Floor, Dhanraj Chambers, Near Kuber Talkies, Morbi-2 Dist. - Rajkot, Gujarat - 363642, (INDIA). Tele/fax. No. 02822-243110

PUNE

Shop No. 12, 13 & 14, Vega Center, Near Income Tax Office, Shankarseth Road, Pune - 411037, (INDIA). Tel: 020-4122-0634



79 RAK CERAMICS | 2020



RAK CERAMICS
2ND FLOOR, VIKAS PARADISE
COMMERCIAL WING – 2,
LBS ROAD, NEAR SANTOSHI
MATA MANDIR, MULUND
(WEST), MUMBAI - 400080
TOLL FREE: 1800 1025 829

RAKCERAMICS.COM/INDIA